

Committee Members
Charles "Sonny" Ward III, Chair
Malcolm Brett Gladstone, Vice Chair
Tian Feng
Eric Lum
Barry Williams

NOTICE OF TELECONFERENCE MEETING

Professional Qualifications Committee

The Professional Qualifications Committee (Committee) of the California Architects Board (Board) will meet by teleconference at

10:00 a.m. on Wednesday, March 30, 2022

Note: Pursuant to Governor Gavin Newsom's Executive Order N-1-22, issued on January 5, 2022, and the provisions of Government Code section 11133 this meeting will be held by teleconference with no physical public locations.

Important Notice to the Public: The Committee will hold a public meeting via Webex Events. To participate in the Webex meeting, please log on to this website the day of the meeting:

https://dca-meetings.webex.com/dca-meetings/j.php?MTID=md0e8f616f5836cafd9cd7f2e41e46463

Webex Event/Meeting Number: 2495 443 6289

Password: CAB03302022

Instructions to connect to the meeting can be found at the end of this agenda.

Due to potential technical difficulties, please consider submitting written comments by March 23, 2022, to cab@dca.ca.gov for consideration.

AGENDA

10:00 a.m. to 2:00 p.m. (or until completion of business)

Action may be taken on any item listed below.

- 1. Call to Order / Roll Call / Establishment of a Quorum
- 2. Chair's Procedural Remarks and Committee Member Introductory Comments
- 3. Public Comment on Items Not on the Agenda

The Committee may not discuss or act on any item raised during this public comment section, except to decide whether to refer the item to the Board's next Strategic Planning

(Continued)

session and/or place the matter on the agenda of a future meeting (Government Code sections 11125 and 11125.7(a)).

- 4. Review and Possible Action on January 25, 2022 Committee Meeting Minutes
- 5. Discuss and Possible Action on 2022-2024 Strategic Plan Objective to Collaborate with Legal to Implement Assembly Bill 1010 (Chapter 176, 2021 Stats.) in Developing Regulations and Aligning Committee Findings to Provide More Consistency and Make Continuing Education Requirements More Relevant to Current Licensing Requirements
- 6. Discuss and Possible Action on 2022-2024 Strategic Plan Objective to Amend Existing Regulations to Revise and Expand the Types of Degrees Accepted for Licensure to Remove Barriers to Licensure

7. Adjournment

Action may be taken on any item on the agenda. The time and order of agenda items are subject to change at the discretion of the Chair and may be taken out of order. The meeting will be adjourned upon completion of the agenda, which may be at a time earlier or later than posted in this notice. In accordance with the Bagley-Keene Open Meeting Act, all meetings of the Committee are open to the public.

The Committee plans to webcast the meeting on its website at www.cab.ca.gov. Webcast availability cannot be guaranteed due to limitations on resources or technical difficulties. The meeting will not be cancelled if webcast is not available.

Government Code section 11125.7 provides the opportunity for the public to address each agenda item during discussion or consideration by the Committee prior to it taking any action on said item. Members of the public will be provided appropriate opportunities to comment on any issue before the Committee, but the Chair may, at their discretion, apportion available time among those who wish to speak. Individuals may appear before the Committee to discuss items not on the agenda; however, the Committee can neither discuss nor take official action on these items at the time of the same meeting (Government Code sections 11125 and 11125.7(a)).

This meeting is being held via Webex Events. The meeting is accessible to the disabled. A person who needs a disability-related accommodation or modification to participate in the meeting may make a request by contacting:

Person: Marccus Reinhardt **Telephone:** (916) 471-0764

Email: marccus.reinhardt@dca.ca.gov

Telecommunications Relay Service: Dial 711

Mailing Address:

California Architects Board 2420 Del Paso Road, Suite 105

Sacramento, CA 95834

Providing your request at least five (5) business days before the meeting will help to ensure availability of the requested accommodation.

Protection of the public shall be the highest priority for the Board and its committees in exercising its licensing, regulatory, and disciplinary functions. Whenever the protection of the public is inconsistent with other interests sought to be promoted, the protection of the public shall be paramount (Business and Professions Code section 5510.15).

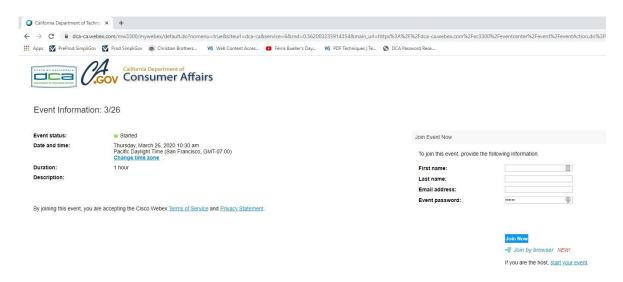


The following contains instructions on how to join a WebEx event hosted by the Department of Consumer Affairs (DCA).

 Navigate to the WebEx event link provided by the DCA entity (an example link is provided below for reference) via an internet browser.

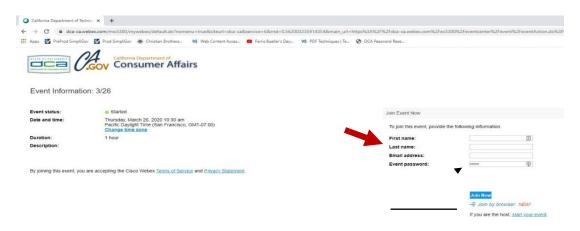
Example link:

https://dca-ca.webex.com/dca-ca/onstage/g.php?MTID=eb0a73a251f0201d9d5ef3aaa9e978bb5



2. The details of the event are presented on the left of the screen and the required information for you to complete is on the right.

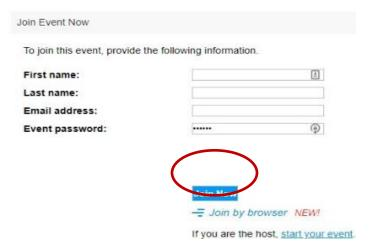
NOTE: If there is a potential that you will participate in this event during a Public Comment period, you must identify yourself in a manner that the event Host can then identify your line and unmute it so the event participants can hear your public comment. The 'First name', 'Last name' and 'Email address' fields do not need to reflect your identity. The department will use the name or moniker you provide here to identify your communication line should you participate during public comment.





Click the 'Join Now' button.

NOTE: The event password will be entered automatically. If you alter the password by accident, close the browser and click the event link provided again.



4. If you do not have the WebEx applet installed for your browser, a new window may open, so make sure your pop-up blocker is disabled. You may see a window asking you to open or run new software. Click 'Run'.

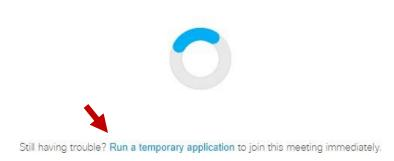


Depending on your computer's settings, you may be blocked from running the necessary software. If this is the case, click 'Cancel' and return to the browser tab that looks like the window below. You can bypass the above process.



5. To bypass step 4, click 'Run a temporary application'.

Starting Webex...



A dialog box will appear at the bottom of the page, click 'Run'.



The temporary software will run, and the meeting window will open.

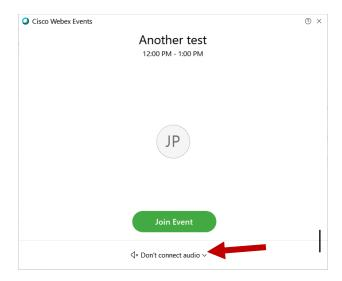
NOTE: The preferred audio connection to our event is via telephone conference or headset. Use of an open microphone and speakers through your computer could result in issue with audio clarity and potential feedback/echo.

7. If using a headset plugged into your computer, click the 'Join Event' button.

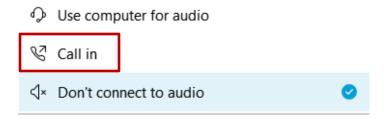




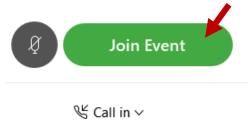
8. If using teleconference via your phone for audio, click the audio menu below the green 'Join Event' button.



9. When the audio menu appears click 'Call in'.

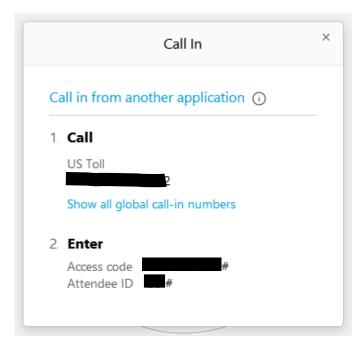


10. Click 'Join Event'. The audio conference call in information will be available after you join the Event.





11. Call into the audio conference with the details provided.



NOTE: The audio conference is the preferred method. Using your computer's microphone and speakers is not recommended.

Once you successfully call into the audio conference with the information provided, your screen will look like the screen below and you have joined the event.

Congratulations!



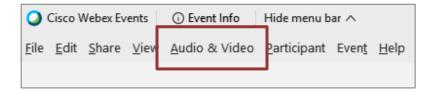
NOTE: Your audio line is muted and can only be unmuted by the event host.



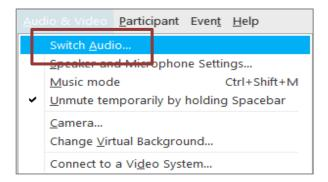
Selecting Audio Connection After Joining

If you join the meeting using your computer's microphone and audio, or you didn't connect audio at all, you can still set that up while you are in the meeting.

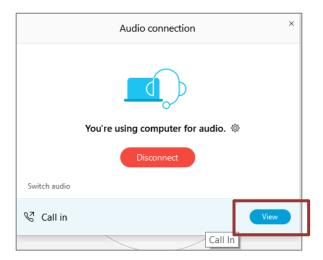
1. Select 'Audio & Video from the menu bar at the top of your screen.



2. Select "Switch Audio" from the drop-down menu.



3. The 'Call In' information can be displayed by selecting 'View'



You will then be presented the dial in information for you to call in from any phone.



Participating During a Public Comment Period

At certain times during the event, the facilitator may call for public comment.

Using the Question & Answer feature (Q&A):

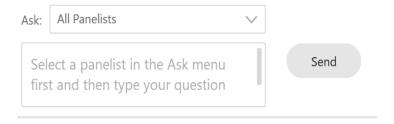
If you would like to make a public comment, click on the 'Q and A' button near the bottom, center of your WebEx session.



This will bring up the 'Q and A' chat box.

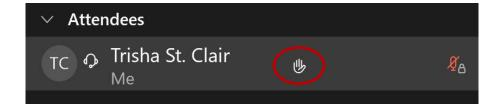
NOTE: The 'Q and A' button will only be available when the event host opens it during a public comment period.

Make sure the 'Ask' menu is set to 'All panelists' and type 'I would like to make a public comment'.



Using the hand raise feature:

If the program elects to allow use of the hand raise feature and you would like to make a public comment, click on the hand icon next to your name.



Please click on the hand icon again once your comment has been presented to lower your hand.



Attendee lines will be unmuted in the order the requests were received, and you will be allowed to present public comment.

When you are identified as the next commenter, the moderator will unmute your line, sending you a request to unmute yourself. Clicking "unmute me" on the pop-up window will open your microphone. You may then begin providing your public comment.



NOTE: Your line will be muted at the end of the allotted public comment duration. You will be given a warning that your time is about to expire.